

January 14, 2021

# STATE OF FLORIDA

#### **DEPARTMENT OF REVENUE**

#### **REVENUE COLLECTION REPORT**

#### December 2020

www.floridarevenue.com

This report does not include revenue sources collected by other state agencies. Those data can be obtained from the Legislative Office of Economic and Demographic Research website at http://www.edr.state.fl.us/content/revenues/index.cfm

# 

#### **SALES AND USE TAX**

Sales and Use Tax collections were \$2,682.4m in December, and below the December 2019 collections by \$93.1m (-3.4%). Collections for Sales Tax include Local Option Sales Tax and 2.6% Gross Receipts. These receipts are from the perspective of department collections and do not reflect collections of other state entities.

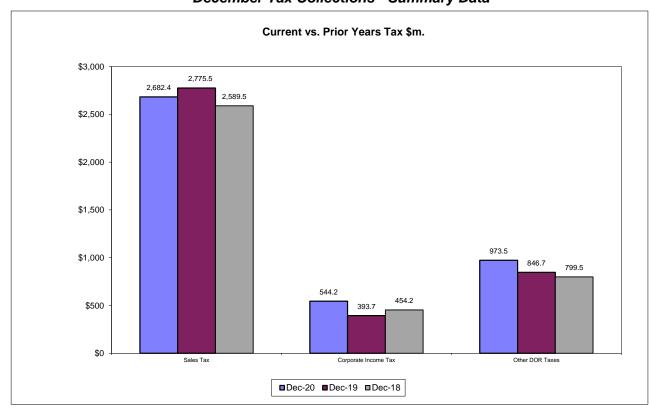
# **CORPORATE INCOME TAX**

CIT collections of \$544.2m in December 2020 were over the December 2019 collections by \$150.5m (38.2%). These receipts are from the perspective of department collections and do not reflect collections of other state entities.

## **DOCUMENTARY STAMP TAX**

Documentary Stamp Tax collections of \$370.2m were above the December 2019 collections by \$111.1m (42.9%). These receipts are from the perspective of department collections and do not reflect collections of other state entities.

## **December Tax Collections - Summary Data**



# Department of Revenue Total DOR Revenue Collections December-20

(\$m)

General Revenue Sources (*)	Actual Deposits	Prior Year Deposits	Amount over/(under) Prior Year	Percent over/(under) Prior Year	Year-to-Date over/(under) Prior Year	
1. Sales and Use Tax	2,682.42	2,775.50	-93.08	-3.35%	-400.72	
2. Communications Services Tax	137.88	135.58	2.30	1.70%	-14.46	
3. Corp Income and Excise Tax	544.25	393.73	150.51	38.23%	59.09	
4. Documentary Stamp	370.17	259.11	111.06	42.86%	289.03	
5. Insurance Premium	1.05	5.64	-4.60	-81.47%	-5.42	
6. Non-Recurring Intangible	65.49	43.59	21.90	50.24%	73.78	
7. Severance-Oil & Gas	0.07	0.17	-0.10	-58.30%	-0.65	
8. Severance-Solid Mineral	6.20	1.60	4.60	287.63%	3.63	
Audit Clearing Account	7.41	6.26	1.15	18.33%	-15.58	
10. Warrant Clearing Account	0.00	0.00	0.00		0.00	
11. GR Sources - Refunds	-50.93	-46.26	-4.67	-10.09%	-49.00	
Subtotal: General Revenue Sources (*)	3,764.01	•	189.08			
This report does not include GR sources collected by other state agencies. Those data can be obtained from the Legislative Office of Economic and Demographic Research website at						
http://edr.state.fl.us/content/revenues/index.cfm						
Other Tax Sources						
12. Governmental Leasehold	0.00	0.01	-0.01	-93.24%	0.01	
13. Tax on Fuel	303.09	330.87	-27.79	-8.40%	-159.83	
14. Pollutant Tax	20.13	23.57	-3.43	-14.57%	-18.07	
15. 2.5% Gross Receipt Utility	53.61	53.16	0.45	0.84%	-14.51	
16. Solid Waste Return Taxes	12.84	18.88	-6.05	-32.03%	-30.34	
17. Warranty Fee (Lemon Law)	0.20	0.20	0.01	3.44%	-0.09	
18. Prepaid Wireless E-911	1.72	1.96	-0.24		-0.16	
19. Miscellaneous	1.01	0.66	0.35	53.09%	-0.26	
20. Other Sources - Refunds	-1.06	-1.20	0.14		-17.08	
Subtotal: Other Tax Sources	391.53	428.11	-36.58	-8.54%	-240.33	

Additional Deposits				
21. Clerk of Court - DOR Trust Fund	41.08			
22. Unemployment Compensation	40.36			
23. DOR Deposits for Other Agencies	539.01			
24. DOR Child Support Payment Deposits	1.19			
Subtotal: Additional Deposits	621.65			

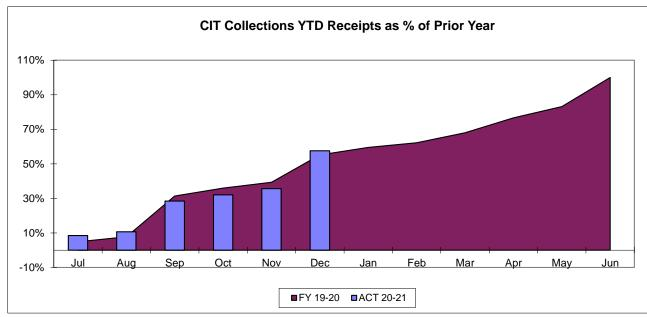
GRAND TOTAL - ALL DOR DEPOSITS	
NET DEPOSITS	4,777.19
Refunds included in above	52.00
GROSS DEPOSITS	4,829.18

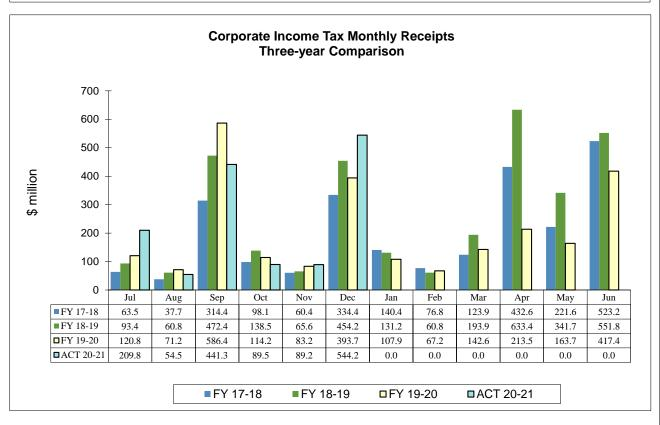
#### Notes:

- (\*) Represents all DOR administered taxes that are wholly or partially earmarked for the General Revenue fund excluding service charges.
- (1) All lines include applicable local option taxes administered by DOR.
- (2) This data represents bank deposits by DOR for the month indicated. Deposit totals do not necessarily match totals in the Comptroller's official accounting records due to lags and adjustments in the accounting process.

## **CORPORATE INCOME TAX....**

... COLLECTIONS of \$544.2m in December 2020 were over the December 2019 collections by \$150.5m (38.2%).





# OTHER DOR TAXES...

...excluding Sales Tax and Corporate Income Tax, other taxes contributed \$973.5m to DOR tax collections in December 2020. The December 2020 collections were \$126.8m (15%) above the same month previous year's collections. The Doc Stamp Collections in December 2020 were \$370.2m. Compared to December 2019 collections on Doc Stamp Taxes, the December 2020 collections were \$111.1m (42.9%) above.

The December 2020 collections of the Communications Services Tax compared to December 2019 collections were \$2.3m (1.7%) above. The collections of Insurance Premium Tax in December were 4.2m. Compared to December 2019 collections on Insurance Premium Taxes, the December 2020 collections were \$4.6m (-81.5%) below. The collections of Fuel-related Taxes & Fees in December were below the prior year by \$7.7m (-2.3%). The non-recurring Intangible Tax collections were \$21.9m (50.2%) above the prior year.

