

#### STATE OF FLORIDA

#### **DEPARTMENT OF REVENUE**

#### **REVENUE COLLECTION REPORT**

#### October 2020

www.floridarevenue.com

This report does not include revenue sources collected by other state agencies. Those data can be obtained from the Legislative Office of Economic and Demographic Research website at http://www.edr.state.fl.us/content/revenues/index.cfm

# 

#### SALES AND USE TAX

Sales and Use Tax collections were \$2,613.6m in October, and above the October 2019 collections by \$77.2m (3%). Collections for Sales Tax include Local Option Sales Tax and 2.6% Gross Receipts. These receipts are from the perspective of department collections and do not reflect collections of other state entities.

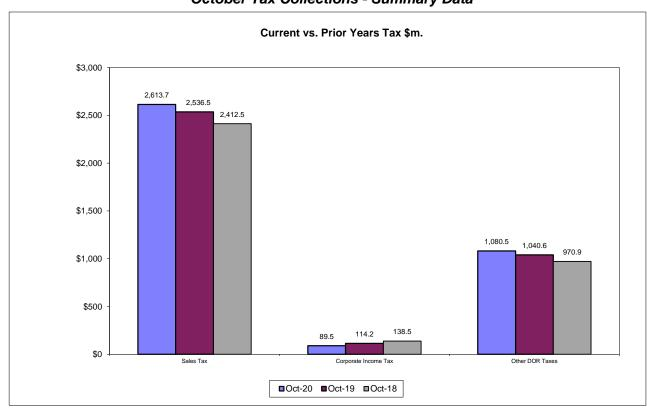
## **CORPORATE INCOME TAX**

CIT collections of \$89.5m in October 2020 were under the October 2019 collections by \$24.6m (-21.6%). These receipts are from the perspective of department collections and do not reflect collections of other state entities.

#### **DOCUMENTARY STAMP TAX**

Documentary Stamp Tax collections of \$294.1m were above the October 2019 collections by \$29.5m (11.1%). These receipts are from the perspective of department collections and do not reflect collections of other state entities.

#### October Tax Collections - Summary Data



# Department of Revenue Total DOR Revenue Collections October-20

(\$m)

General Revenue Sources (*)	Actual Deposits	Prior Year Deposits	Amount over/(under) Prior Year	Percent over/(under) Prior Year	Year-to-Date over/(under) Prior Year	
1. Sales and Use Tax	2,613.67	2,536.45	77.21	3.04%	-269.58	
2. Communications Services Tax	129.68	129.91	-0.23	-0.18%	-12.80	
3. Corp Income and Excise Tax	89.54	114.16	-24.62	-21.57%	-97.46	
4. Documentary Stamp	294.12	264.64	29.48	11.14%	103.28	
5. Insurance Premium	208.27	203.55	4.72	2.32%	0.96	
6. Non-Recurring Intangible	51.94	46.69	5.25	11.24%	36.44	
7. Severance-Oil & Gas	0.09	0.18	-0.09	-48.37%	-0.44	
8. Severance-Solid Mineral	0.00	0.00	0.00	-16.67%	-0.96	
9. Audit Clearing Account	4.24	11.53	-7.29	-63.20%	-17.03	
10. Warrant Clearing Account	0.00	0.00	0.00		0.00	
11. GR Sources - Refunds	-31.07	-21.56	-9.51	-44.08%	-28.08	
Subtotal: General Revenue Sources (*)	3,360.48	3,285.55	74.93	2.28%	-285.66	
This report does not include GR sources collected by other state agencies. Those data can be obtained from the Legislative Office of Economic and Demographic Research website at <a href="http://edr.state.fl.us/content/revenues/index.cfm">http://edr.state.fl.us/content/revenues/index.cfm</a> Other Tax Sources						
12. Governmental Leasehold	0.00	0.00	0.00	17.55%	0.00	
13. Tax on Fuel	299.88	305.14	-5.26		-109.53	
14. Pollutant Tax	19.54	21.03	-1.49		-11.99	
15. 2.5% Gross Receipt Utility	61.44	62.84	-1.40	-2.23%	-13.60	
16. Solid Waste Return Taxes	11.98	15.61	-3.63	-23.24%	-18.74	
17. Warranty Fee (Lemon Law)	0.21	0.20	0.01	4.16%	-0.09	
18. Prepaid Wireless E-911	2.42	2.02	0.40		0.27	
19. Miscellaneous	0.97	0.89	0.08	9.01%	-0.65	
20. Other Sources - Refunds	-1.09	-1.45	0.37		-14.60	

395.35

Additional Deposits	
21. Clerk of Court - DOR Trust Fund	33.39
22. Unemployment Compensation	36.86
23. DOR Deposits for Other Agencies	478.28
24. DOR Child Support Payment Deposits	0.88
Subtotal: Additional Deposits	549.41

**Subtotal: Other Tax Sources** 

GRAND TOTAL - ALL DOR DEPOSITS	
NET DEPOSITS	4,305.24
Refunds included in above	32.16
GROSS DEPOSITS	4,337.40

#### Notes:

406.28

(\*) Represents all DOR administered taxes that are wholly or partially earmarked for the General Revenue fund excluding service charges.

-2.69%

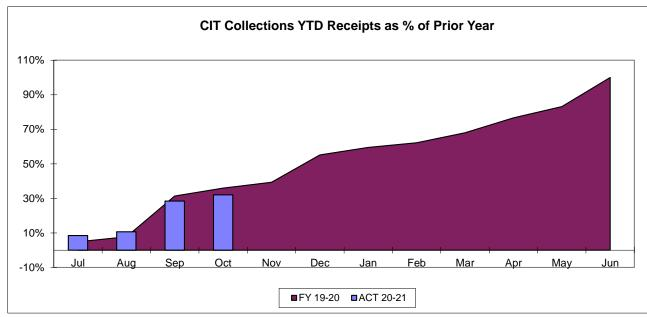
-168.92

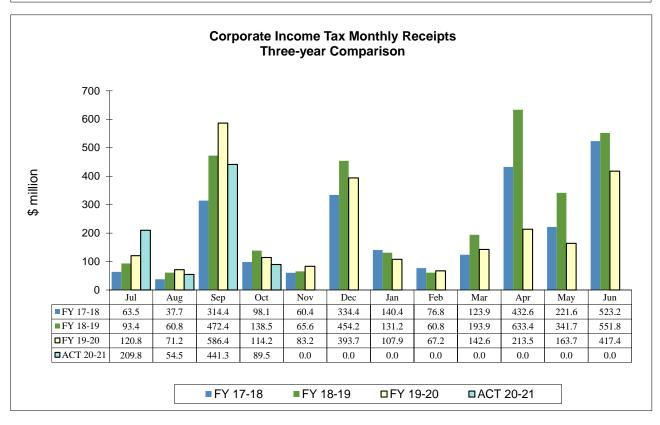
-10.92

- (1) All lines include applicable local option taxes administered by DOR.
- (2) This data represents bank deposits by DOR for the month indicated. Deposit totals do not necessarily match totals in the Comptroller's official accounting records due to lags and adjustments in the accounting process.

#### **CORPORATE INCOME TAX....**

... COLLECTIONS of \$89.5m in October 2020 were under the October 2019 collections by \$24.6m (-21.6%).





### OTHER DOR TAXES...

...excluding Sales Tax and Corporate Income Tax, other taxes contributed \$1080.5m to DOR tax collections in October 2020. The October 2020 collections were \$40m (3.8%) above the same month previous year's collections. The Doc Stamp Collections in October 2020 were \$294.1m. Compared to October 2019 collections on Doc Stamp Taxes, the October 2020 collections were \$29.5m (11.1%) above.

The October 2020 collections of the Communications Services Tax compared to October 2019 collections were \$0.2m (-0.2%) below. The collections of Insurance Premium Tax in October were 213.1m. Compared to October 2019 collections on Insurance Premium Taxes, the October 2020 collections were \$4.7m (2.3%) above. The collections of Fuelrelated Taxes & Fees in October were above the prior year by \$14.3m (4.7%). The non-recurring Intangible Tax collections were \$5.2m (11.2%) above the prior year.

