

STATE OF FLORIDA

DEPARTMENT OF REVENUE

REVENUE COLLECTION REPORT

August 2020

www.floridarevenue.com

This report does not include revenue sources collected by other state agencies. Those data can be obtained from the Legislative Office of Economic and Demographic Research website at http://www.edr.state.fl.us/content/revenues/index.cfm

SALES AND USE TAX

Sales and Use Tax collections were \$2,501.7m in August, and below the August 2019 collections by \$142.9m (-5.4%). Collections for Sales tax include Local Option Sales Tax and Gross Receipts. These receipts are from the perspective of department collections and do not reflect collections of other state entities.

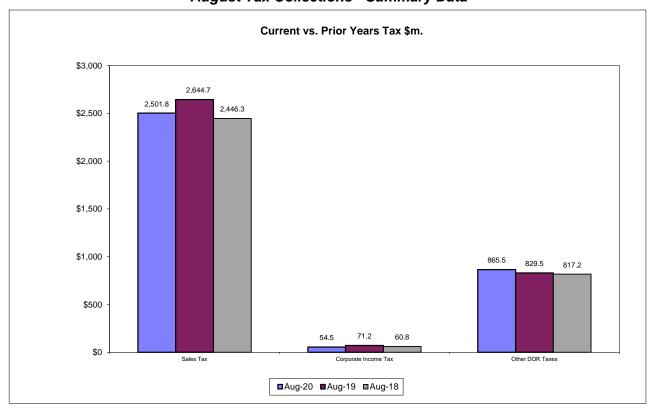
CORPORATE INCOME TAX

CIT collections of \$54.5m in August 2020 were under the August 2019 collections by \$16.7m (-23.5%). These receipts are from the perspective of department collections and do not reflect collections of other state entities.

DOCUMENTARY STAMP TAX

Documentary Stamp Tax collections of \$279.4m were above the August 2019 collections by \$34.9m (14.3%). These receipts are from the perspective of department collections and do not reflect collections of other state entities.

August Tax Collections - Summary Data



Department of Revenue Total DOR Revenue Collections August-20

(\$m)

General Revenue Sources (*)	Actual Deposits	Prior Year Deposits	Amount over/(under) Prior Year	Percent over/(under) Prior Year	Year-to-Date over/(under) Prior Year	
1. Sales and Use Tax	2,501.77	2,644.66	-142.89	-5.40%	-233.88	
2. Communications Services Tax	135.06	133.25	1.81	1.36%	-5.48	
3. Corp Income and Excise Tax	54.52	71.25	-16.73	-23.48%	72.27	
4. Documentary Stamp	279.37	244.52	34.85	14.25%	4.58	
5. Insurance Premium	0.77	0.29	0.48	164.22%	-2.19	
6. Non-Recurring Intangible	48.81	38.39	10.42	27.15%	11.89	
7. Severance-Oil & Gas	0.11	0.21	-0.11	-50.08%	-0.26	
8. Severance-Solid Mineral	0.00	0.00	0.00		0.00	
9. Audit Clearing Account	4.15	7.09	-2.95	-41.55%	-7.96	
10. Warrant Clearing Account	0.00	0.00	0.00	-	0.00	
11. GR Sources - Refunds	-26.44	-28.79	2.36	8.18%	-1.72	
Subtotal: General Revenue Sources (*)	2,998.11	3,110.86	-112.75	-3.62%	-162.74	
This report does not include GR sources collected by other state agencies. Those data can be obtained from the Legislative Office of Economic and Demographic Research website at						
http://edr.state.fl.us/content/revenues/index.cfm						
Other Tax Sources						
12. Governmental Leasehold	0.00	0.00	0.00	-43.78%	-0.03	
13. Tax on Fuel	307.89	333.64	-25.75	-7.72%	-55.52	
14. Pollutant Tax	20.36	23.16	-2.81	-12.12%	-5.99	
15. 2.5% Gross Receipt Utility	58.65	63.16	-4.51	-7.14%	-11.14	
16. Solid Waste Return Taxes	11.55	18.11	-6.56	-36.23%	-13.54	
17. Warranty Fee (Lemon Law)	0.18	0.21	-0.03	-14.66%	-0.07	
18. Prepaid Wireless E-911	2.00	1.89	0.11		0.08	
19. Miscellaneous	0.72	0.94	-0.22	-23.83%	-0.47	
20. Other Sources - Refunds	-5.81	-3.65	-2.16		-12.33	
Subtotal: Other Tax Sources	395.53	437.46	-41.93	-9.59%	-99.00	

Additional Deposits				
21. Clerk of Court - DOR Trust Fund	31.16			
22. Unemployment Compensation	5.14			
23. DOR Deposits for Other Agencies	392.67			
24. DOR Child Support Payment Deposits	0.93			
Subtotal: Additional Deposits	429.90			

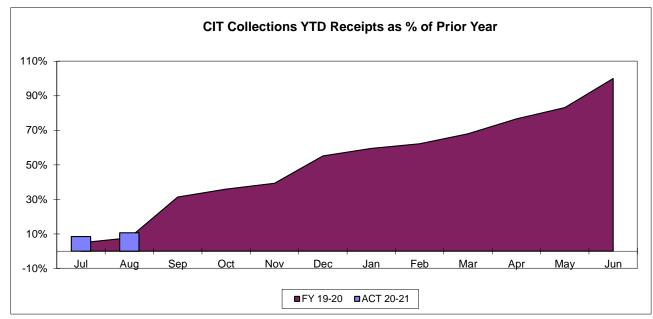
GRAND TOTAL - ALL DOR DEPOSITS	
NET DEPOSITS	3,823.54
Refunds included in above	32.25
GROSS DEPOSITS	3,855.79

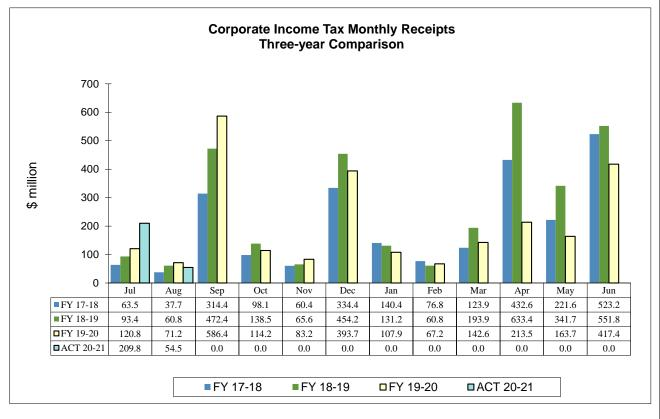
Notes:

- (*) Represents all DOR administered taxes that are wholly or partially earmarked for the General Revenue fund excluding service charges.
- (1) All lines include applicable local option taxes administered by DOR.
- (2) This data represents bank deposits by DOR for the month indicated. Deposit totals do not necessarily match totals in the Comptroller's official accounting records due to lags and adjustments in the accounting process.

CORPORATE INCOME TAX....

... COLLECTIONS of \$54.5m in August 2020 were under the August 2019 collections by \$16.7m (-23.5%).





OTHER DOR TAXES...

...excluding Sales Tax and Corporate Income Tax, other taxes contributed \$865.5m to DOR tax collections in August 2020. The August 2020 collections were \$36m (4.3%) above the same month previous year's collections. The Doc Stamp Collections in August 2020 were \$279.4m. Compared to August 2019 collections on Doc Stamp Taxes, the August 2020 collections were \$34.9m (14.3%) above.

The August 2020 collections of the Communications Services Tax compared to August 2019 collections were \$1.8m (1.4%) above. The collections of Insurance Premium Tax in August were 2.2m. Compared to August 2019 collections on Insurance Premium Taxes, the August 2020 collections were \$0.5m (164.2%) above. The collections of Fuel-related Taxes & Fees in August were below the prior year by \$5.4m (-1.6%). The non-recurring Intangible Tax collections were \$10.4m (27.2%) above the prior year.

