

STATE OF FLORIDA DEPARTMENT OF REVENUE

REVENUE COLLECTION REPORT

July 2020

www.floridarevenue.com

This report does not include revenue sources collected by other state agencies. Those data can be obtained from the Legislative Office of Economic and Demographic Research website at http://www.edr.state.fl.us/content/revenues/index.cfm

SALES AND USE TAX

Sales and Use Tax collections were \$2,630.4m in July, and below the July 2019 collections by \$91m (-3.3%). Collections for Sales tax include Local Option Sales Tax and Gross Receipts. These receipts are from the perspective of department collections and do not reflect collections of other state entities.

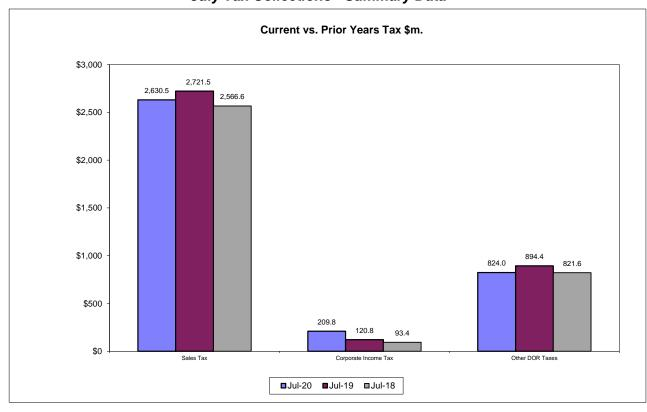
CORPORATE INCOME TAX

CIT collections of \$209.8m in July 2020 were over the July 2019 collections by \$89m (73.7%). These receipts are from the perspective of department collections and do not reflect collections of other state entities.

DOCUMENTARY STAMP TAX

Documentary Stamp Tax collections of \$260.8m were below the July 2019 collections by \$30.3m (-10.4%). These receipts are from the perspective of department collections and do not reflect collections of other state entities.

July Tax Collections - Summary Data



Department of Revenue Total DOR Revenue Collections July-20

(\$m)

	,	,			1	
General Revenue Sources (*)	Actual Deposits	Prior Year Deposits	Amount over/(under) Prior Year	Percent over/(under) Prior Year	Year-to-Date over/(under) Prior Year	
1. Sales and Use Tax	2,630.50	2,721.48	-90.98	-3.34%	-90.98	
2. Communications Services Tax	131.94	139.23	-7.29	-5.23%	-7.29	
3. Corp Income and Excise Tax	209.78	120.78	89.00	73.68%	89.00	
4. Documentary Stamp	260.80	291.07	-30.28	-10.40%	-30.28	
5. Insurance Premium	1.15	3.82	-2.66	-69.78%	-2.66	
6. Non-Recurring Intangible	46.74	45.27	1.47	3.25%	1.47	
7. Severance-Oil & Gas	0.06	0.21	-0.15	-69.95%	-0.15	
8. Severance-Solid Mineral	0.00	0.00	0.00		0.00	
Audit Clearing Account	2.55	7.56	-5.01	-66.22%	-5.01	
10. Warrant Clearing Account	0.00	0.00	0.00		0.00	
11. GR Sources - Refunds	-34.76	-30.69	-4.08	-13.29%	-4.08	
Subtotal: General Revenue Sources (*)	3,248.77	3,298.75	-49.98	-1.52%	-49.98	
This report does not include GR sources collected by other state agencies. Those data can be obtained from						
the Legislative Office of Economic and Demographic Research website at						
http://edr.state.fl.us/content/revenues/index.cfm						
Other Tax Sources						
12. Governmental Leasehold	0.07	0.09	-0.03	-27.22%	-0.03	
13. Tax on Fuel	299.12	328.89	-29.78	-9.05%	-29.78	
14. Pollutant Tax	19.60	22.78	-3.18	-13.98%	-3.18	
15. 2.5% Gross Receipt Utility	50.26	56.89	-6.63	-11.66%	-6.63	
16. Solid Waste Return Taxes	11.36	18.34	-6.98	-38.08%	-6.98	
17. Warranty Fee (Lemon Law)	0.17	0.21	-0.04	-16.91%	-0.04	
18. Prepaid Wireless E-911	2.15	2.17	-0.02		-0.02	
19. Miscellaneous	0.61	0.86	-0.24	-28.20%	-0.24	
20. Other Sources - Refunds	-23.35	-13.18	-10.17		-10.17	
Subtotal: Other Tax Sources	359.98	417.05	-57.07	-13.68%	-57.07	

Additional Deposits	
21. Clerk of Court - DOR Trust Fund	33.96
22. Unemployment Compensation	50.98
23. DOR Deposits for Other Agencies	469.97
24. DOR Child Support Payment Deposits	0.85
Subtotal: Additional Deposits	555.77

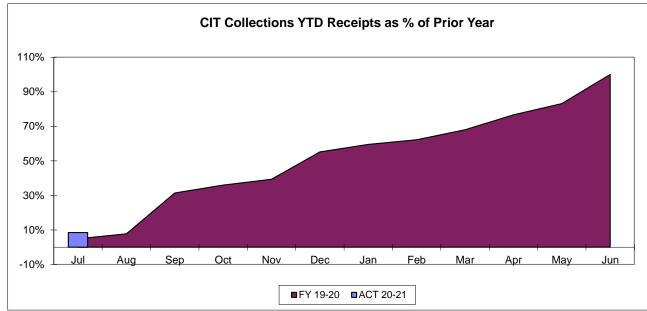
GRAND TOTAL - ALL DOR DEPOSITS	
NET DEPOSITS	4,164.51
Refunds included in above	58.12
GROSS DEPOSITS	4,222.63

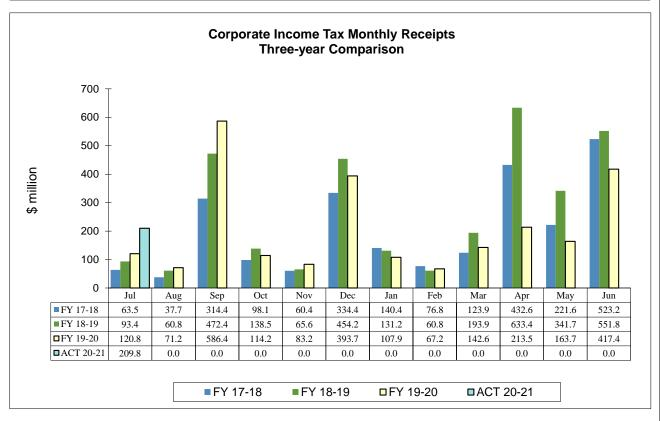
Notes:

- (*) Represents all DOR administered taxes that are wholly or partially earmarked for the General Revenue fund excluding service charges.
- (1) All lines include applicable local option taxes administered by DOR.
- (2) This data represents bank deposits by DOR for the month indicated. Deposit totals do not necessarily match totals in the Comptroller's official accounting records due to lags and adjustments in the accounting process.

CORPORATE INCOME TAX....

... COLLECTIONS of \$209.8m in July 2020 were over the July 2019 collections by \$89m (73.7%).





OTHER DOR TAXES...

...excluding Sales Tax and Corporate Income Tax, other taxes contributed \$824m to DOR tax collections in July 2020. The July 2020 collections were \$70.4m (-7.9%) below the same month previous year's collections. The Doc Stamp Collections in July 2020 were \$260.8m. Compared to July 2019 collections on Doc Stamp Taxes, the July 2020 collections were \$30.3m (-10.4%) below.

The July 2020 collections of the Communications Services Tax compared to July 2019 collections were \$7.3m (-5.2%) below. The collections of Insurance Premium Tax in July were 1.2m. Compared to July 2019 collections on Insurance Premium Taxes, the July 2020 collections were \$2.7m (-69.8%) below. The collections of Fuel-related Taxes & Fees in July were below the prior year by \$10.2m (-3.1%). The non-recurring Intangible Tax collections were \$1.5m (3.3%) above the prior year.

