

STATE OF FLORIDA

DEPARTMENT OF REVENUE

REVENUE COLLECTION REPORT

May 2019

www.floridarevenue.com

Office of Tax Research August 1, 2019

This report does not include General Revenue sources collected by other state agencies. Those data can be obtained from the Legislative Office of Economic and Demographic Research website at http://www.edr.state.fl.us/content/revenues/index.cfm

INSIDE..

Collection Tables2
Sales Tax by Category3
Corporate Tax4
Other Taxes5
Historical Graph -
Sales Tax7
Corporate Income Tax8
Documentary Stamps9
Non-Recurring Intangible10
Insurance Premium11
Communications Svsc Tax12
Gross Receipt Tax13
Fuel-related Taxes & Fees14
Severance Taxes15

SALES AND USE TAX

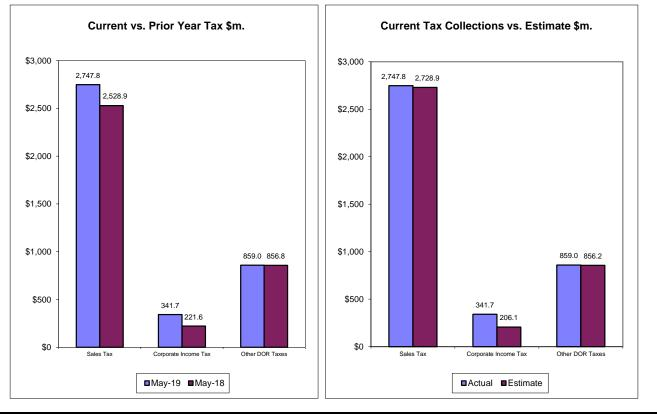
Sales and Use Tax collections were above the estimate in May 2019 by \$18.9m (0.7%) and above the May 2018 collections by \$218.9m (8.7%). The estimates are based on the March 14, 2019 General Revenue Estimating Conference (GR) (page 3).

CORPORATE INCOME TAX

CIT collections of \$341.7m in May 2019 were above the estimate by \$135.6m (65.8%) and over the May 2018 collections by \$120.1m (54.2%). The estimates are based on the March 14, 2019 GR conference (page 4).

DOCUMENTARY STAMP TAX

Documentary Stamp Tax collections of \$241.1m were greater than the estimate in May 2019 by \$15.3m (6.8%) and below the May 2018 collections by \$18m (-7%). The estimates are based on the March 14, 2019 GR conference (page 5).



May Tax Collections - Summary Data

Department of Revenue Total DOR Revenue Collections May-19

(\$m)

(\$111)						
General Revenue Sources (*)	Actual Deposits	Estimated Deposits	Amount over/(under) Estimate (1)	Percent over/(under) Estimate	Year-to-Date over/(under) Estimate	
1. Sales and Use Tax	2,747.76	2,728.88	18.88	0.69%	51.65	
2. Communications Services Tax	131.38	147.15	-15.77	-10.72%	-29.30	
3. Corp Income and Excise Tax	341.68	206.10	135.58	65.78%	411.04	
4. Documentary Stamp	241.15	225.85	15.30	6.77%	51.60	
5. Insurance Premium	9.49	8.00	1.49	18.60%	29.20	
6. Non-Recurring Intangible	33.78	33.40	0.38	1.13%	3.70	
7. Severance-Oil & Gas	0.24	0.10	0.14	144.70%	-0.01	
8. Severance-Solid Mineral	0.17	0.00	0.17		-2.63	
9. Audit Clearing Account	7.05	7.00	0.05	0.65%	32.57	
10. Warrant Clearing Account	0.00	0.00	0.00		0.00	
11. GR Sources - Refunds	-33.39	-36.00	2.61	7.24%	16.41	
Subtotal: General Revenue Sources (*)	3,479.30	3,320.48	158.82	4.78%	564.21	
This report does not include GR sources collected by other state agencies. Those data can be obtained from						
the Legislative Office of Economic and Demographic Research website at						
http://edr.state.fl.us/content/revenues/index.cfm						
Other Tax Sources						
12. Governmental Leasehold	0.02	0.00	0.02		-0.59	
13. Tax on Fuel	346.35	353.15	-6.80	-1.93%	-41.29	
14. Pollutant Tax	24.02	20.58	3.44	16.73%	9.57	
15. 2.5% Gross Receipt Utility	47.59	44.30	3.29	7.44%	-3.63	
16. Solid Waste Return Taxes	21.81	21.54	0.27	1.24%	-0.75	
17. Warranty Fee (Lemon Law)	0.20	0.21	-0.01	-4.73%	-0.07	
18. Prepaid Wireless E-911	2.01		2.01		0.00	
19. Miscellaneous	0.75	1.88	-1.12	-59.86%	-6.04	
20. Other Sources - Refunds	-0.09	-0.20	0.11	55.96%	-0.84	
Subtotal: Other Tax Sources	442.67	441.46	1.21	0.27%	-43.64	

Additional Deposits	
21. Clerk of Court - DOR Trust Fund	45.75
22. Unemployment Compensation	21.22
23. DOR Deposits for Other Agencies	475.78
24. DOR Child Support Payment Deposits	1.41
Subtotal: Additional Deposits	544.16

GRAND TOTAL - ALL DOR DEPOSITS	
NET DEPOSITS	4,466.13
Refunds included in above	33.48
GROSS DEPOSITS	4,499.61

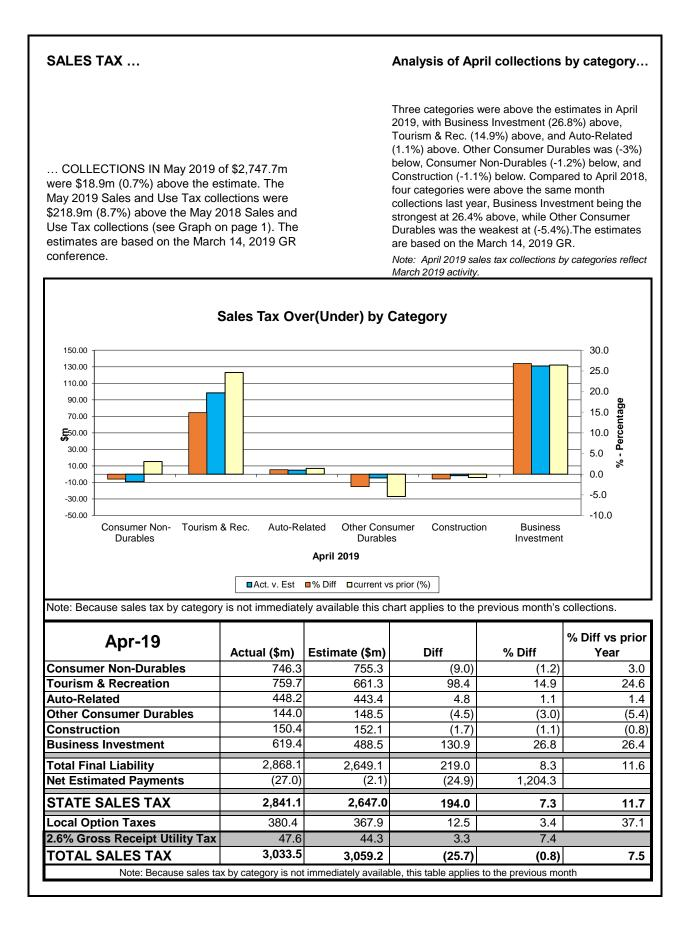
Notes:

(*) Represents all DOR administered taxes that are wholly or partially earmarked for the General Revenue fund excluding service charges.

(1) Estimates are February 2018 REC figures adjusted to exclude net receipts from prior period tax.

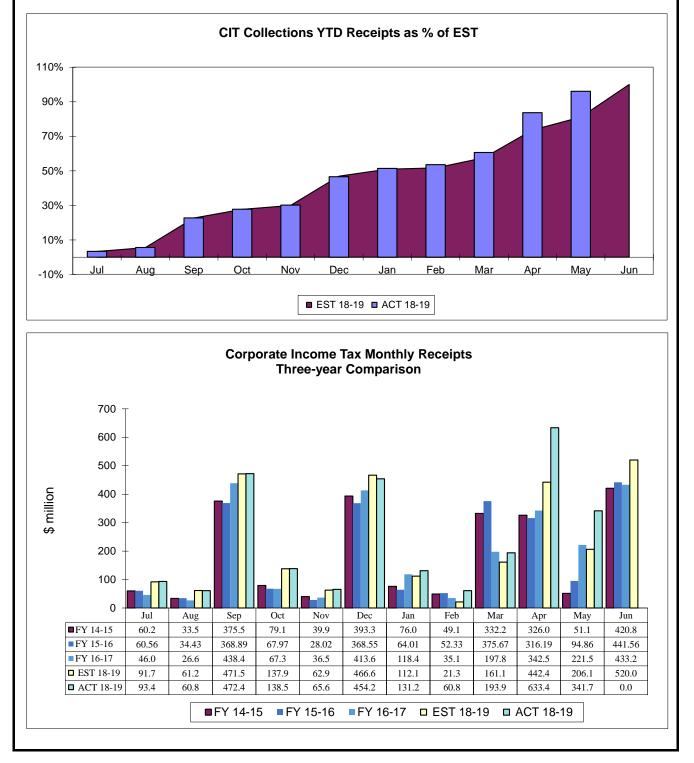
(2) All lines include applicable local option taxes administered by DOR.

(3) This data represents bank deposits by DOR for the month indicated. Deposit totals do not necessarily match totals in the Comptroller's official accounting records due to lags and adjustments in the accounting process.



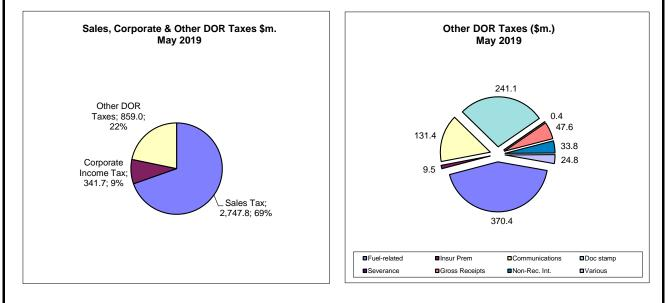
CORPORATE INCOME TAX....

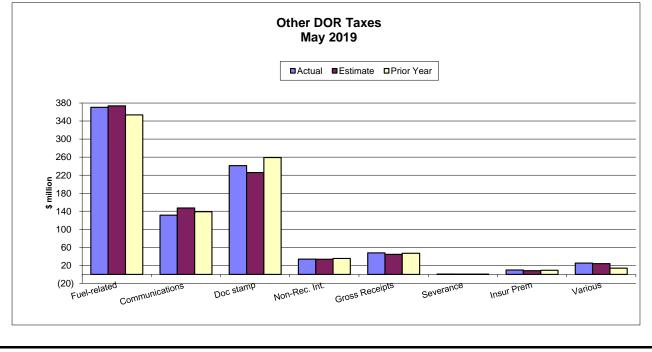
... COLLECTIONS of \$341.7m in May 2019 were above the estimate by \$135.6m (65.8%) and over the May 2018 collections by \$120.1m (54.2%). The estimates are based on the March 14, 2019 GR conference (page 4).



OTHER DOR TAXES...

...excluding Sales Tax and Corporate Income Tax, other taxes contributed \$859m to DOR tax collections in May 2019, which were \$2.8m (0.3%) above the estimate. The May 2019 collections were \$2.1m (0.2%) above the same month previous year's collections. The Doc Stamp Collections in May 2019 were \$15.3m (6.8%) above the estimate. Compared to May 2018 collections on Doc Stamp Taxes, the May 2019 collections were \$18m (-7%) below The collections of the Communications Services Tax in May were below the estimate by \$15.8m (-10.7%). Compared to May 2018 collections on Communication Services Tax, the May 2019 collections were \$7.5m (-5.4%) below. The collections of Insurance Premium Tax in May were above the estimate by \$1.5m (18.6%). Compared to May 2018 collections on Insurance Premium Taxes, the May 2019 collections were \$0.5m (5.2%) above. The collections of Fuel-related Taxes & Fees in May were below the estimate by \$3.4m (-0.9%). The non-recurring Intangible Tax collections were \$0.4m (1.1%) above.





HISTORICAL COMPARISON GRAPHS

Pages 7-16 contain graphs for individual tax sources comparing the current fiscal year's actual and projected collections and collections for the three most recent fiscal years. The upper panel on each page presents monthly collections. The lower panel compares actual and expected collections on a fiscal year basis. In the lower panel, the bars prefaced by 'ACT' depict actual collections through the current month of each respective year. The bar prefaced by 'EST' shows that cumulation of the current year's DOR estimate through the current month. DOR's estimates are derived from estimates produced by the REC in <u>March 2019</u>. These estimates are adjusted to make them compatible with DOR's cash collection figures.

