

STATE OF FLORIDA

DEPARTMENT OF REVENUE REVENUE COLLECTION REPORT

April 2020

www.floridarevenue.com

This report does not include revenue sources collected by other state agencies. Those data can be obtained from the Legislative Office of Economic and Demographic Research website at http://www.edr.state.fl.us/content/revenues/index.cfm

SALES AND USE TAX

Sales and Use Tax collections were \$2,385.0m in April, and below the April 2019 collections by \$648.5m (-21.4%). Collections for Sales tax include Local Option Sales Tax and Gross Receipts. These receipts are from the perspective of department collections and do not reflect collections of other state entities.

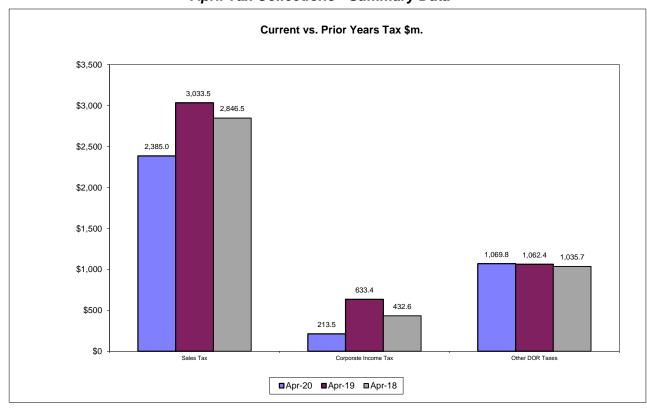
CORPORATE INCOME TAX

CIT collections of \$213.5m in April 2020 were under the April 2019 collections by \$420m (-66.3%). These receipts are from the perspective of department collections and do not reflect collections of other state entities.

DOCUMENTARY STAMP TAX

Documentary Stamp Tax collections of \$239.4m and were below the April 2019 collections by \$9.4m (-3.8%). These receipts are from the perspective of department collections and do not reflect collections of other state entities.

April Tax Collections - Summary Data



Department of Revenue Total DOR Revenue Collections April-20

(\$m)

General Revenue Sources (*)	Actual Deposits	Prior Year Deposits	Amount over/(under) Prior Year	Percent over/(under) Prior Year	Year-to-Date over/(under) Prior Year	
1. Sales and Use Tax	2,385.01	3,033.54	-648.53	-21.38%	885.85	
2. Communications Services Tax	139.02	122.88	16.13	13.13%	-26.07	
3. Corp Income and Excise Tax (1)	213.47	633.44	-419.97	-66.30%	-403.47	
4. Documentary Stamp	239.41	248.77	-9.35	-3.76%	280.62	
5. Insurance Premium	225.59	225.46	0.13	0.06%	16.72	
6. Non-Recurring Intangible	44.06	35.61	8.45	23.73%	90.75	
7. Severance-Oil & Gas	0.06	0.20	-0.13	-67.05%	-0.73	
8. Severance-Solid Mineral	5.74	6.00	-0.26	-4.38%	-4.32	
9. Audit Clearing Account	8.25	8.39	-0.14	-1.64%	-6.13	
10. Warrant Clearing Account	0.00	0.00	0.00		0.00	
11. GR Sources - Refunds (2)	-538.65	-21.35	-517.31		-580.60	
Subtotal: General Revenue Sources (*)	2,721.96	4,292.94	-1,570.98	-36.59%	252.62	
This report does not include GR sources collected by other state agencies. Those data can be obtained from the Legislative Office of Economic and Demographic Research website at						
http://edr.state.fl.us/content/revenues/index.cfm						
Other Tax Sources						
12. Governmental Leasehold	0.02	0.02	0.00	16.18%	0.03	
13. Tax on Fuel	323.44	363.74	-40.31	-11.08%	43.28	
14. Pollutant Tax	24.68	25.67	-0.99	-3.85%	-6.19	
15. 2.5% Gross Receipt Utility	46.99	46.40	0.59	1.27%	5.15	
16. Solid Waste Return Taxes	17.96	24.73	-6.77	-27.38%	-4.11	
17. Warranty Fee (Lemon Law)	0.17	0.19	-0.02	-9.46%	-0.07	
18. Prepaid Wireless E-911	2.29	2.09	2.29		0.83	
19. Miscellaneous	0.38	0.84	-0.46	-55.08%	-0.51	

Additional Deposits	
21. Clerk of Court - DOR Trust Fund	33.61
22. Unemployment Compensation	219.68
23. DOR Deposits for Other Agencies	500.12
24. DOR Child Support Payment Deposits	1.37
Subtotal: Additional Deposits	754.78

20. Other Sources - Refunds

Subtotal: Other Tax Sources

GRAND TOTAL - ALL DOR DEPOSITS	
NET DEPOSITS	3,891.28
Refunds included in above	540.05
GROSS DEPOSITS	4.431.33

NOTES

-1.39

414.54

(*) Represents all DOR administered taxes that are wholly or partially earmarked for the General Revenue fund excluding service charges.

-10.07%

14.92

53.34

-1.00

-46.65

- (1) Corporate Income Tax due date for the return and tentative payment was delayed until June 1st.
- (2) Section 202.1105, Florida Statutes, required that certain automatic refunds be made pursuant to the provisions of the section for entities with a Corporate Income Tax Liability. These refunds are included in the April refund amount.

Additional Notes:

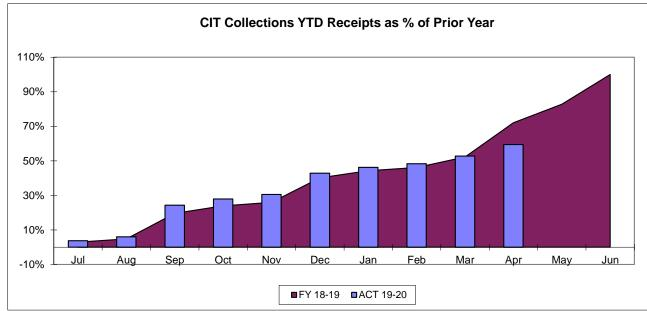
-0.40

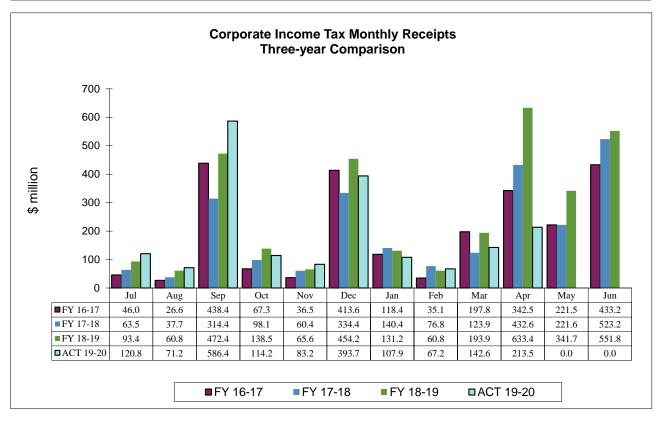
463.29

- All lines include applicable local option taxes administered by DOR.
- This data represents bank deposits by DOR for the month indicated. Deposit totals do not necessarily match totals in the Comptroller's official accounting records due to lags and adjustments in the

CORPORATE INCOME TAX....

... COLLECTIONS of \$213.5m in April 2020 were under the April 2019 collections by \$420m (-66.3%).





OTHER DOR TAXES...

...excluding Sales Tax and Corporate Income Tax, other taxes contributed \$1069.8m to DOR tax collections in April 2020. The April 2020 collections were \$7.4m (0.7%) above the same month previous year's collections. The Doc Stamp Collections in April 2020 were \$239.4m. Compared to April 2019 collections on Doc Stamp Taxes, the April 2020 collections were \$9.4m (-3.8%) below.

The April 2020 collections of the Communications Services Tax compared to April 2019 collections were \$16.1m (13.1%) above. The collections of Insurance Premium Tax in April were 231.5m. Compared to April 2019 collections on Insurance Premium Taxes, the April 2020 collections were \$0.1m (0.1%) above. The collections of Fuel-related Taxes & Fees in April were below the prior year by \$15.6m (-4.3%). The non-recurring Intangible Tax collections were \$8.4m (23.7%) above the prior year.

